

We're thrilled you are joining us!

Trip Planning Checklist

Keep this checklist handy to plan for your trip!







Review Important Information

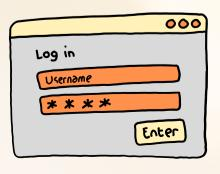
- Review our <u>Terms and Conditions</u>.
- Review your trip's Cancellation Policy (on your itinerary).
- Calendar anγ important dates.
- Review our <u>Travel Resources</u>.



Explore Insurance Options

- Check your itinerary's Not Included section for insurance requirements.
- If you want to cover pre-existing conditions, purchase insurance before sending the deposit.
- If you plan to purchase insurance later, calendar a date.







Visit Your Portal

- Log into your existing account OR create an account.
- Bookmark the link; this will be your best resource as your trip approaches!



- Complete your Traveler Form (found in your Portal).
- Make your payment (instructions found in your Portal).





Check Your Passport

- Confirm your passport is valid for >6 months after you complete this trip.
- Make sure your passport has enough pages for visa stamps; US travelers can check with the <u>US</u>

 <u>Department of State</u>.
- If you need to renew it, calendar a date.

Plan for Visas and Other Documents

- Check entry requirements for every country on your itinerary; US travelers can check with the <u>US</u>

 <u>Department of State</u>.
- Make a list and calendar dates for needed items.
- Use a visa service if the process is confusing or complex.







Check Immunizations and Medications

- Check the <u>CDC Traveler's Health</u> webpage for recommended immunizations and medications.
- Make an appointment with a travel-focused healthcare provider.



Your trip is approaching!

Logistics Planning





Explore Flight Options

- See your Trip Planning Materials for specific dates and times you need to arrive by and depart after.
- Start looking at flights, especially if γου plan to use miles, prefer particular seats or routes, etc.
- It's best to book directly with airlines in case you need to resolve any issues.







Need Extra Hotel Nights?

- If you are arriving earlier than required, please let us know before your final payment date.
- Let us know where you are booking your extra nights OR if you'd like us to book them.



Complete Your Trip Details Form

Fill this out in your portal once you've booked your flights and travel insurance. (Travel Insurance is required for some trips.)







Check your portal for any additional forms that we may require.



Review Our Trip Planning Materials

Check your portal for our Trip Planning Materials and find answers to most of your questions there!





Start Your Packing List

- Use our Packing Suggestions as a starting point.
- Pack based on your daily activities found in your itinerary.
- Consider sun exposure, climate, bugs, etc.



Join Our Social Media Pages (links on your Portal)

- Ask other travelers for tips and tricks they can sometimes be your best resource!
- Discuss travel plans.



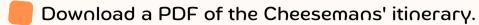


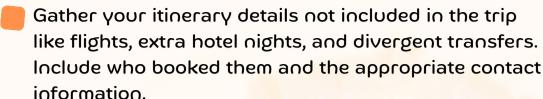


Manage Your Money Plans

- Determine how much cash you will need for tips, souvenirs, and other incidentals.
- Check for card fees and availability of services ahead of time (it is often best to withdraw local currency from ATMs after arrival).











Plan for Prescriptions

- Set calendar reminders to refill prescriptions to have enough plus extra in case of delays.
- Check the current restrictions on the <u>US Department</u> of <u>State</u> for all countries on your route of travel, especially if you're going through customs.

Check Baggage Limits for All Airlines

- Verify weights and measurements for checked and carry-on luggage at booking and again about 1 month before you depart.
- If you don't have the correct luggage, purchase or borrow what you need.





Practice Packing

- Make sure everγthing fits in luggage.
- Confirm γου are below weight limits, or plan to pay fees.
- If traveling with someone, consider splitting your gear between each others' bags or pack a change of clothes in your carry-on in case luggage is lost in transit.



Offset Carbon for Your Flights

Use our <u>carbon calculator</u> or donate to γour favorite organization.







Downloa<mark>d WhatsApp</mark>

- Your CheesemCheesemans' number in case you need assistance during your journey (+1 408 741 5330).
- Add our local contact's number in case you need help with transfers and hotel check-in. If available, this is provided in your Final Reminders information.







Right Before You Leave!

- Place hold on mail or make other arrangements.
- Organize all documents for easy access (hard and electronic copies).
- Check for Mobile Phone roaming charges or purchase an international plan.
- Arrange your ride to the airport.
- Set your home thermostats and other home appliances for energy efficiency.
- At check-in, verify where you will pick up luggage and go through customs.

